Evaluation of Three Peach Cultivars (*Prunus persica* L.) Grown in Egypt under North Delta Conditions

M. A. Zayan, S. M. Zeerban, G. B. Mikhael * and H. M. Abo Ogiela *

Pomology Department, Faculty of Agriculture, Kafrelsheikh University, Kafrelsheikh and *Deciduous Fruit Tree Department, Horticulture Research Institute, Agricultural Research Centre, Cairo, Egypt.

THIS investigation was carried out during 2007 and 2008 seasons on eight years old peach trees grown in a commercial orchard located at Sedy Salem District, Kafrelsheikh governorate, Egypt. to evaluate and compare vegetative growth, flowering bud fertility, maturity, yield and fruit quality of three peach cultivars namely, Florida Prince, Early Grand and Desert Red under North Delta condition. The evaluation of the three peach cultivars exhibited that "Desert Red" cultivar produced highest yield, but its fruit reach maturity later in the third week of May. However, "Early Grand" cultivar obtained least number of fruits per tree with intermediate yield (kg) per tree and highest fruit quality particularly fruit weight, size TSS and anthocyanin content, but its fruit maturity occurred at early May. Furthermore, "Florida Prince" cultivar started vegetative and flower buds very early, and produced highest significant number of flower buds, most of them born on the basal part of the shoot and recorded the longest shoot and internode. It recorded the highest fertility index. Therefore, produced highest number of fruits per tree with low quality. In addition, this cultivar reached full bloom early on the end of January and fruit maturity occurred by early of April and thus is considered early harvest cultivar.

Keywords: Peach cultivars, Evaluation, Vegetative growth, Yield, Fruit characteristics.

Peach is one of the most important deciduous fruit trees grown in Egypt. The total planted area increased rapidly through the last three decades due to introduced several peach cultivars of low and moderate chilling requirements by the Agricultural Development system (Stine *et al.*, 1982, Mansour & Stino, 1986a & 1986b and Shaltout, 1987). It reached about 80609 feddans with a production of about 273256 tons according to the last statistics of Ministry of Agriculture and Land Reclamation (2010). There are very few information about the different characteristics of these newly introduced peach cultivars viz. behavior of bud opening, vegetative growth, flowering, yield and fruit quality (Mohamed, 1995). Accordingly, this study was planned to evaluate the performance of three peach genotypes, namely Florida Prince, Early Grand and Desert Red under North Delta conditions and comparing their bud fertility.

Materials and Methods

The present study was carried out during tow successive seasons of 2007and 2008 on eight years old Florida Prince, Early Grand and Desert Red peach cvs. trees (*Prunus persica* L. Batsch) budded on Nemaguard rootstock, spaced at 4 x 4 m, trained to an open-vase system and grown in private orchard located at Sedy Salem district, Kafrelsheikh Governorate. Trees were subjected to horticulture practices usually done in this region. The depth of water table is about 140-160 cm. The orchard soil is classified as clay and slightly alkaline. Other chemical and physical properties of the experimental soil are presented in Table 1.

TABLE 1. Some chemical and physical properties of the experimental soil.

Soil variable		Soil depth (cm)					
	0-30	30-60	60-90				
pН	8.20	8.20	7.90				
EC mmhos/cm	2.29	1.78	1.75				
SAR*	4.78	3.97	3.91				
OM %*	2.15	1.34	0.89				
AP ppm*	3.97	3.85	5.39				
Soluble cations r	neq/L						
Na ⁺	12.30	10.89	7.93				
K ⁺	0.15	0.16	0.13				
Ca ⁺⁺	5.36	4.39	3.28				
Mg^{++}	4.11	4.03	3.96				
Soluble anions (1	neq/L)	•					
Cl ⁻	14.21	12.20	8.14				
HCO ₃ -	3.50	3.41	3.15				
CO ₃	0.00	0.00	0.00				
SO ₄	4.21	3.86	4.01				
Textural		I					

SAR =Sodium absorption ratio, OM = Organic Matter, AP = Available phosphorus.

Also, data of air and soil temperature, relative humidity and evaporation rate are presented in Table 2. The objective of this experiment was to evaluate and compare the behavior of the three peach cultivars specially bud fertility. In addition, the distribution of dormant, vegetative and flower buds on different position of one-year old shoots hoping to give useful information helping peach growers in pruning their trees. Each cultivar treatment was represented by five trees selected to be healthy, as uniform as possible in size and vigour.

TABLE 2. Air and soil temperature (°C), relative humidity% and evaporation rate (%) at Kafrelsheikh region.*

Month	tempe	rature	RH %	Av. temp		Evap.	A tempe		RH %	Av. temp		Evap.
	Max.	Min		Max.	Min		Max.	Min		Max.	Min	
			200	07					200	08		
Jan.	18.7	6.1	71.0	13.5	10.7	3.6	19.4	5.6	69.5	13.7	9.4	3.2
Feb.	16.3	6.0	70.2	13.4	10.9	3.1	17.2	7.1	71.0	15.3	9.1	2.6
Mar.	19.7	6.5	63.1	15.8	14.0	2.6	22.7	8.7	68.1	19.8	14.2	2.8
Apr.	15.3	10.1	66.8	21.1	18.7	3.5	26.2	11.1	64.8	24.3	17.5	5.1
May.	29.7	16.4	64.4	26.0	25.1	5.1	27.6	17.1	63.3	27.6	20.5	4.7
June	30.0	18.6	66.9	28.7	26.5	6.1	29.5	18.7	69.7	27.8	24.2	5.9
July	31.1	21.0	69.1	30.5	28.7	6.5	32.7	24.9	72.0	30.4	25.4	5.6
Aug.	32.7	22.7	71.0	31.4	28.6	6.5	32.6	24.8	71.1	30.5	24.1	6.1
Sept.	29.6	20.6	65.4	26.7	24.5	6.0	30.0	20.1	67.5	24.6	22.1	5.6
Oct.	27.7	15.8	67.6	24.7	22.3	4.8	29.0	19.2	69.9	22.9	20.7	4.3
Nov.	24.7	12.3	70.1	23.4	19.7	4.4	24.3	17.8	70.4	20.3	16.5	4.1
Dec.	20.1	8.7	68.8	17.2	10.5	4.7	20.2	10.7	68.4	12.6	11.2	3.8

^{*} According to daily weather observations of Seidy Salem Weather Station

Thus, fifteen peach trees were chosen and used in this experiment (3 cultivars x 5 trees). Ten one-year old shoots in the four directions were labeled and left unpruned on each tree of each cultivar for testing bud fertility as a number of flower buds/shoot length or per node. Evaluation and comparison among the three peach cultivars included the following parameters:

- Dates of foliation and defoliation as well as vegetative growth period (days)
- Dates of flower bud breaking, full bloom and fruit maturity as well as fruit development period (days).
- Number and percentage of total, dormant, vegetative and flower buds.
- Shoot and internode length (cm) and number of internodes per shoot.
- Number and percentage of flower buds on different positions (basal, middle and terminal) of one-year old shoots.
- Distribution of dormant, vegetative and flower buds on different position of one-year old shoots.
- The fertility was evaluated by recording the number of flower buds per one cm of shoot and per node.
- Date of fruit maturity and harvest periods (days).
- Yield.
- Physical and chemical fruit properties.

A randomized complete block design was used. The obtained data were subjected to statistical analysis according to Snedecor and Cochran (1990) and the least significant different (LSD) test was used for comparing between averages.

Results and Discussion

Vegetative growth

Dates of vegetative bud breaking on different directions of trees

It is clear from the data of Table 3 that, vegetative buds of Florida Prince cultivar started breaking in all direction approximately at the same time on (7-9/1, 9-4/1). However vegetative buds of Early Grand and Desert Red peach cultivars started breaking in the north direction early on (8/1, 12/1) and (11/1, 12/1) in both seasons, respectively but buds in the east and west directly started breaking together on (10/1, 13-14/1) and (12/1, 15-16/1), while buds of south direction started breaking later on (16/1, 17/1) and (17/1, 17/1) in both seasons, respectively. This effect could be due to the reduction in temperature in the north direction compared to south one of winter. These results are in harmony with those obtained by Mohamed (1995) who evaluated some peach cultivars and mentioned that vegetative buds of Florida Bell started opening in the north direction early on Feb. 2nd. Moreover, buds in the east and west directions started opening together on Feb. 5th, while, buds in south direction started opening lately on Feb. 9th.

AS for the effect of cultivar, the data revealed that, all the three tested cultivars started breaking early in January due to its low chilling requirements. In addition "Florida Prince" started vegetative bud very early and "Early Grand" was intermide in starting while Desert Red started later in both seasons. The present results are in line with those reported by Mansour and Stino (1987b). They indicated that vegetative bud break occurred about one week earlier in "Early Grand" than in "Desert Gold". Moreover, Shaltout (1987) indicated that, "Florida Prince" required about 100-150 hours at 7.2°C to release its bud from dormancy and he added that the time of vegetative bud break of Florida Prince cultivars was on Jan. 25 in 1986 and Feb. 1 in 1987 in Nobaria, Beheira Governorate, Egypt.

TABLE 3. Dates of vegetative bud breaking in different direction of trees of some peach cultivars in 2007 and 2008 seasons.

Cultivar	Da	ing	Main		
Cultival	East	West	North	South	1414111
		2007 sea	son		
Florida prince	Jan. 8	Jan. 8	Jan. 7	Jan. 9	Jan. 8
Early Grand	Jan. 10	Jan. 10	Jan. 8	Jan. 16	Jan. 11
Desert red	Jan. 12	Jan. 12	Jan. 11	Jan. 17	Jan. 13
		2008 sea	son		
Florida prince	Jan. 10	Jan. 10	Jan. 9	Jan. 11	Jan. 10
Early Grand	Jan. 14	Jan. 13	Jan. 12	Jan. 17	Jan. 14
Desert red	Jan. 16	Jan. 15	Jan. 12	Jan. 17	Jan. 15

Egypt. J. Hort. Vol. 42, No.1 (2015)

Defoliation dates and vegetative growth periods

Data presented in Table 4 indicated that defoliation occurred early in "Florida Prince" at (Oct. 20th and Oct. 16th) and occurred intermide in "Early Grand" at (Oct. 25th and Oct. 23rd) while occurred latterly in "Desert Red" at (Nov. 5th and Nov. 4th) in both seasons, respectively.. Similar results were reported by Mansour and Stino (1987) who found that leaf abscission of Meadowlark peach cultivar under El-Kanater conditions, advanced for about 10 days in the second than in the first season (98% of leaf abscission occurred in 30 Nov., 1984 while in 20 Nov., 1985).

TABLE 4. Defoliation dates and vegetative growth periods (days) of some peach cultivars in 2007 and 2008 seasons.

	2007 s	eason	2008 season		
Cultivars	Defoliation dates	VGP (days)*	Defoliation dates	VGP (days)*	
Florida prince	Oct. 20	285	Oct. 16	280	
Early Grand	Oct. 25	287	Oct. 23	282	
Desert Red	Nov. 5	296	Nov. 4	293	
LSD 0.05	-	2.17	-	2.11	
LSD 0.01	-	3.16	-	3.07	

^{*} VGP = Vegetative growth period (days)

Concerning vegetative growth period (VGP), it is clear that, Florida Prince and Early Grand peach cultivars recorded the shortest vegetative growth periods respectively. While, Desert Red Peach cultivar counted the longest vegetative growth in both seasons, respectively. This variation among the three tested peach cultivars in vegetative growth period (days) mainly attributed to Gentic background. Such results are in harmony with those obtained by Mansour and Stino (1987). However, change of weather from year to other could interfere with this effect.

Number and percentage of buds types

Data of Table 5 show that, the highest total number of buds per one year old shoot belonged to "Florida Prince" (45.7 & 41.3) followed by "Desert Red" (41.4 & 39.9) while, the least number came from Early Grand (39.1 & 37.2) in 2007 and 2008 seasons, respectively. The data also exhibited that, Florida Prince cv produced highest significant number and percentage of flower buds and lowest significant number and percentage of vegetative and dormant buds with comparison to Early Grand and Desert Red peach cultivars in both seasons. The differences in the percentages of dormant, vegetative and flower buds between Early Grand and desert Red cultivars were not significant in both seasons. These results could be mainly attributed to genetic variation among the tested peach cultivars. These findings are in general agreement with those reported by El-Baz *et al.* (2007) who evaluated three peach cultivars namely Florida Prince, Florida Gold and Early Grand, indicated that, under El-Wahat El-Baharia, Giza conditions. The percentage of

leaf bud was the highest in Florida Gold (32.8 & 35.4%) but Early Grand gave the lowest percentage (30.4 & 30.6%) in 2004 and 2005 seasons, respectively. However, the highest floral buds percentage obtained with Early Grand (60.8 & 55.0%) but Florida Prince gave the lowest percentage (59.0 & 52.7%). Similar results were also reported by Eliwa (2005) who indicated that flower buds% was significantly higher than vegetative buds % in all selected strains of "Mit Ghamr" peach except late "Sultani" and "Neely" strains. However, "Neely" and "Fark" strains recorded the highest values of dormant buds % compared to other strains.

TABLE 5. Number and percentage of buds type of some peach cultivars in 2007 and 2008 seasons.

Cultivar	Total	buds	Dorma	nt buds	Vegetat	ive buds	Flowe	r buds
Cultival	No.	%	No.	%	No.	%	No.	%
			2007	season				
Florida prince	45.7	100	5.6	12.25	14.7	32.17	25.4	55.58
Early Grand	39.1	100	7.1	18.16	14.5	37.08	17.5	44.76
Dessert Red	41.4	100	6.9	16.67	15.9	38.40	18.6	44.93
LSD 0.01	0.31	-	0.16	1.31	0.21	1.78	1.13	1.67
LSD 0.05	0.45	-	0.23	1.91	0.31	2.59	1.64	2.43
			2008	season		•		
Florida prince	41.3	100	4.9	11.86	14.4	34.87	22.0	53.27
Early Grand	37.2	100	6.7	18.01	13.9	37.37	16.6	44.62
Dessert Red	39.9	100	6.4	16.04	15.2	38.10	18.3	45.86
LSD 0.01	0.33	-	0.17	1.91	0.18	1.89	1.11	1.50
LSD 0.05	0.48	-	0.25	2.78	0.26	2.75	1.61	2.18

^{*} Total buds per one year old shoot.

Shoot growth

Data illustrated in Table 6 clear that, there were significant differences obtained between cultivars in shoot and internode length in both seasons. The highest values of shoot length recorded with Florida Prince cultivar (52.95 & 55.62 cm) followed by Desert Red cultivar (47.72 & 51.41 cm) while, the lowest values belonged to "Early Grand" (45.84 & 49.73) in 2007 and 2008 seasons, respectively. The obtained results herein are in line with those reported by Hussien (2009) who indicated that, the highest average shoot length obtained with Bakkeveld peach cultivar (73.06 cm) while the shortest shoot recorded with "De Wet" cultivar (55.24 cm). As for internode length, the parameter take the same trend as influenced with cultivar and the longest internode came from "Florida Prince" descendingly followed by "Desert Red" cultivar. Meanwhile, Early Grand produced the shortest internode.

As for number of internodes per shoot, it is clear that the highest number produced with Florida Prince and Early Grand cultivars without significant differences between them in both seasons, while the least number belonged to

Desert Red peach cultivar. Similar results were also obtained by Mohamed (1995) who mentioned that Florida Beauty, "Sun Gold" and Florida Belle gave the highest number of internodes followed by La Peacher and La Festival. However, the least number was obtained by Texstar and June Gold peach cultivar. Also, Hussien (2009) reported that "De Wet" peach cv. gave the highest number of internodes per shoot followed by Hermosilla (29.92) but the least number obtained by Desert Pearl and Bokkeveld (22.67 and 22.17, respectively).

TABLE 6. Shoot and internode lengths and number of internode per shoot of some peach cultivar in 2007 and 2008 seasons.

Cultivar	Shoot length	Internode length	No. of internode/shoot						
	(cm)	(cm)							
2007 season									
Florida prince	52.95	1.84	28.8						
Early Grand	45.84	1.62	28.3						
Dessert Red	47.72	1.73	27.6						
LSD 0.01	1.39	0.12	0.68						
LSD 0.05	2.02	0.18	0.99						
		2008 season							
Florida prince	55.62	1.85	30.1						
Early Grand	49.73	1.69	29.5						
Dessert Red	51.41	1.82	28.2						
LSD 0.01	1.63	0.13	0.71						
LSD 0.05	2.37	0.19	1.03						

Flowering

Dates of flower bud breaking at four directions of the tree

Table 7 show that flower buds of the three tested peach cultivars started breaking early in the North direction in (26/12 & 28/12), (29/12 & 31.12) and (11/ & 2/1) for Florida Prince, Early Grand and Desert Red in 2007 and 2008 seasons, respectively. While, flower buds at south direction started breaking lately on (1/1 & 2/1), (3/1 & 5/1) and (7/1 & 5/1) for "Florida Prince", "Early Grand" and "Desert Red" peach cultivars in both seasons, respectively. However, flower buds at east and west directions started breaking on intermediate dates. South is warmer than other sides, which in turn affected chilling requirements and delayed flower bud breaking. Such findings are in agreement with those obtained by Mohamed (1995).

With respect to the main effect of cultivar, the data revealed that flower bud breaking of "Florida Prince" occurred early on (Dec. 28th and Dec. 31st) followed by Early Grand on (Jan. 1st and June 3rd) while delayed in Desert Red on (Jan. 4th and Jan. 5th) in both seasons, respectively. In all tested peach cultivars the time of flower bud breaking occurred on late December and early January in both seasons. These results may be due to the reduction in chilling requirement needed for Florida Prince cultivar. Also, Shaltout (1987) pointed out that flower buds of Florida Prince peach cultivar required less chilling hours

and terminated their dormancy earlier than the vegetative ones. He added that "Florida Prince" required about 100-150 hours at 7.2°C to release its buds from dormancy. These findings are in agreement with those obtained by Kumar *et al.* (2004) who indicated that peach cultivars differed in their time required to complete the bud development and the flowering occurred from 10th March for "Tessia Samisto" and from 18th March for "Holes Early".

TABLE 7. Dates offlower bud breaking at different directions of the tree of three peach cultivars in 2007 and 2008 seasons.

Cultivar	I	ıg	Main					
Cultival	East	West	North	South	Main			
	2007 season							
Florida prince	Dec. 28	Dec. 28	Dec. 26	Jan. 1	Dec. 28			
Early Grand	Jan. 2	Jan. 1	Dec. 29	Jan. 3	Jan. 1			
Desert red	Jan. 4	Jan. 4	Jan. 1	Jan. 7	Jan. 4			
		2008 sea	nson					
Florida prince	Jan. 1	Dec. 31	Dec. 28	Jan. 2	Dec. 31			
Early Grand	Jan. 4	Jan. 3	Dec. 31	Jan. 5	Jan. 3			
Desert red	Jan. 5	Jan. 5	Jan. 2	Jan. 8	Jan. 5			

Number and percentage of flower buds on different positions of the shoot It is evident from data presented in Table 8 that all cultivars borne flowers on one year old shoots. However, the position of flower bud on the shoot varied from cultivar to other.

TABLE 8. Number and percentage of flower buds on different position on one year old shoot of some peach cultivars in 2007 and 2008 seasons.

Cultivar	Basa	l part	Midd	le part	Terminal part		
Cultival	No.	%	No.	%	No.	%	
		200)7 season				
Florida prince	14.3	57.20	7.8	30.71	3.3	12.99	
Early Grand	5.6	32.00	6.0	34.29	5.9	33.71	
Dessert Red	4.9	26.34	8.1	43.55	5.6	30.11	
LSD 0.01	1.75	2.63	0.74	1.31	0.72	1.89	
LSD 0.05	2.55	3.83	1.08	1.91	1.05	2.75	
		200)8 season				
Florida prince	12.5	56.82	7.0	31.82	2.5	11.36	
Early Grand	5.5	32.53	5.7	34.34	5.4	33.13	
Dessert Red	4.3	23.50	8.2	44.81	5.8	31.69	
LSD 0.01	1.36	2.61	0.65	1.51	0.78	1.86	
LSD 0.05	1.98	3.80	0.95	2.98	1.13	2.71	

Total buds per one year old shoot.

Early Grand cultivar borne all its flower buds along of one year old shoots without any effect of the positions on the shoot. The number of flower buds were (5.6 and 6.0 and 5.9) and (5.5, 5.7 and 5.4) and the percentage of flower buds were (32.00, 34.29 and 33.71) and (32.53, 34.34 and 33.13%) at basal, middle and terminal parts of the shoot in both seasons, respectively. However, Florida Prince cultivar borne most of flower buds on the basal part of shoots (14.3 and 12.5) with the percentage of (57.20 and 56.82%), in both seasons, respectively. While Desert Red peach cultivar borne most of flower buds at the middle part of the shoot (8.1 and 8.2) with the percentage of (43.55 and 44.81%) in the first and second seasons, respectively. These variation in number and percentage of flower buds located at different position on 1-year old shoot might be due to genetic makeup. Similar results were also reported by Mohamed (1995) who indicated that the number of flower buds of eight evaluated peach cultivars located at different position of one year old shoot were different. A high number of flower buds were formed on the middle part of shoots for "La Festival" and "Florida Beauty" but most flowers of "Florida Gold", "Texstar", "Sun Gold" and "Florida Belle" were carried out on the terminal two thirds. Meanwhile, the flower buds of La Peacher were carried along shoots without any effect of the position of the shoot.

Distribution of buds type at different position of the shoot

Data illustrated in Fig. 1 show distribution of dormant vegetative and flower buds on different position of one year old shoots of the three tested peach cultivar as average 2007 and 2008 seasons. It is clear that the highest average number of flower buds of "Florida Prince" carried out on the basal parts of the shoot. Meanwhile, the most flower buds of "Desert Red" were carried out on the middle part. Furthermore, the flower buds of "Early Grand" were found along the shoot with respect to vegetative buds, it is clear that, the highest average number of all tested peach cultivars were carried out on basal and middle parts but the highest number of dormant buds always carried out on the basal part of one year old shoots. These findings are in harmony with those obtained by Mohamed (1995) who found that the percentage of vegetative buds obtained with "Florida Beauty" gave the highest values (88.1% in 1992 and 75.3% in 1993) as compared to another cultivars followed closely with "Sun Gold" (85.3% in 1992 and 72.2% in 1993), while the least percentage recorded in June Gold (50% in 1992 and 39.2% in 1993). On the other hand Florida Belle, "Florida Beauty and "Sun Gold" gave the highest opening percentage of flower bud (87.95, 89.5, 88.9% in 1992 and 72.4, 77.5, 74.2% in 1997) while the least percentage was obtained with June Gold (51.7adn 42.2%) in 1992 and 1993, respectively.

Flower bud density (FDB)

Data of Fig. 2 and 3 show fertility index and number of flower buds per node of some peach cultivars in 2007 and 2008 seasons.

Concerning fertility index as number of flower buds per 1 cm of shoots, the data disclosed that Florida Prince cultivar obtained the highest values in both seasons (0.48 and 0.40) compared to "Early Grand" and "Desert Red". The least values

recorded with "Early Grand" (0.38 and 0.33), while "Desert Red" showed an intermediate fertility index (0.39 and 0.36). The differences between "Desert Red" and "Early Grand" was only significant in the second season. The highest fertility index in "Florida Prince" may be due to its ability to produce more flowering buds. Such variation in fertility index were also noticed by Barone et al. (1995) on four peach cultivars who found that "Maravilha" had the greatest flower density (flower buds/cm) followed by "Florida Star". Also, Sottile et al. (2003) on 18 almond cultivars grown in Italy mentioned that, the highest values of fertility index belonged to "Don Pitrio" (2-27) followed by "Bottara" (1-65) while the least values recorded with Buscarina (0-29). As for number of flower buds per node, the obtained data exhibited that, this variable take the same trend of fertility index as influenced by the cultivar. "Florida Prince" showed the highest density (0.85 and 0.71) followed by "Desert Red" (0.65 and 0.63) then came "Early Grand" (0.60 and 0.54). The differences among the three studied peach cultivar were significant in both seasons. Similar variation in density of flower buds were reported by Hussien (2009) who evaluated some peach cultivars and indicated that "Hermosillo" cultivar had the highest density of buds compared to other cultivars.




Fig. 1. Distribution of dormant, vegetative and flower buds on different position on one year-old shoots of three peach cultivar (average 2007 and 2008 season.

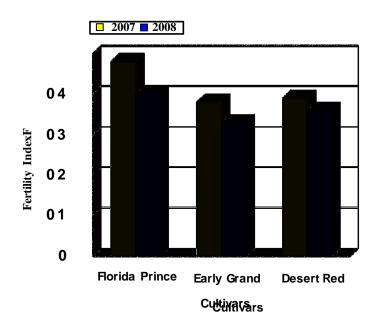
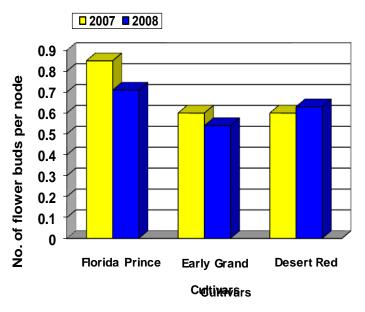


Fig. 2. Fertility index of some peach cultivars in 2007 and 2008 seasons .



 $Fig.~3.\,Number\,of\,flower\,buds\,pernode\,of\,some\,peach\,cultivars\,in\,2007\,and\,2008\,seasons.$

Full bloom

The full blooming stage is recorded when the opened flowers reached 50% or more. The full blooming stage was evident early in "Florida Prince" cultivar on January 27th and 25th, respectively in both seasons, followed by "Early Grand" on February 1st and January 30th in both seasons. While, the full bloom of "Desert Red" occurred on February 3rd and January 31st in the first and second seasons as shown in Table 9. Generally, the results indicated that in the three cultivars, full bloom stage have occurred earlier in the second season than the first one. "Florida Prince" cultivar which required 100-150 hours chill units for bud break, according to Shaltout (1987) have bloomed earlier than the medium chilling requirement cultivars. These results are in harmony with those obtained by Aly (1988) who found that "Florida Belle" and "Florida Prince" usually blooming early at the same time by late January. Meanwhile, "Florida Gold" blooming later than the other cultivars need higher chilling requirement. Also, Sherman and Lyrene (1989) found that full bloom of Florida Star peach cultivar occurs during early February about 3 days after "Florida Prince".

TABLE 9. Dates of full bloom and maturity and fruit development period.

Cultivar	Date of full bloom	Date of maturity	FDB* (days)
	(FB)	•	
	2007	seasons	
Florida prince	Jan. 27	Apr. 4	69
Early Grand	Feb. 1	May 3	91
Dessert Red	Feb. 3	May 19	111
LSD 0.01	-	-	3.01
LSD 0.05	-	-	4.38
	2008	season	
Florida prince	Jan. 25	Apr. 6	72
Early Grand	Jan. 30	May 3	94
Dessert Red	Jan. 31	May 20	110
LSD 0.01	-	-	3.11
LSD 0.05	_	-	4.52

FDP: fruit development period (No. of days from full bloom to maturity).

Fruiting

Fruit maturity

The present data of Table 10 indicated that the number of days required for fruit maturity from full bloom had varied according to the cultivars. In the first season, the fruit maturity of "Florida Prince" occurred by early April 4th after 69 days from full bloom, while the fruits of "Early Grand" matured at May 3rd after 91 days. On the other side, fruits of "Desert Red" required a longer maturing period 111 days from full bloom. In the second season fruit maturity occurred slightly later than first one. The fruits of "Florida Prince" were matured by early April 6th after 72 days from full bloom followed by "Early Grand" by early May 3rd after 94 days and "Desert Red" by late May 20th after 110 days from full bloom. Peach fruit development had three distinct stages with a double sigmoidal growth curve and there was a positive correlation between the period of pit hardening (Stage 11) and the number of days required for maturity. Whereas, "Florida Prince" which considered to have the shortest maturity period had the shortest period of pit hardening (Aly, 1988). The previous studies indicated that

the fruit maturity of "Florida Prince" occurred during late April to early May after about 79.84 days from full bloom under Egyptian conditions (Mansour and Stino, 1987; Shaltout, 1987 and Aly, 1988). However, fruit maturity of Early Grand occurred from 30 April to 4 May as mentioned by Dozier *et al.* (1998).

Harvest dates and periods

With respect to harvest dates and periods (days) the data obtained in Table 10 indicated that the tested peach cultivar varied in their harvest dates and periods. It was found that, under North Delta condition, "Florida Prince" is early harvested from April 4th to April 20th (16 days) in the first season and during April 6th – April 21st (15 days) in the second one followed by "Early Grand" which was harvested during May 3rd – May 20th (17 days) and May3rd – May 21st (18 days) in 2007 and 2008 seasons, respectively. Whereas, "Desert Red" was harvested later during May 19th – June 7th for 19 days and during May 18th – June 7th for 20 days. Moreover, "Desert Red" peach cultivar showed the longest harvest period nearly three weeks (19-20 days) from the end of May to the first week of June followed by "Early Grand" (17-18 days) during first to third weeks of May. Meanwhile, "Florida Prince" recorded the shortest harvest period (16-151 days) during first to third week of April in both seasons.

These results herein are in line with these obtained by Shaltout (1987) who concluded that, the harvest period of "Florida Prince" ranged between 2/5 to 21/5 in 1986 and 1/5 to 10/5 in 1987 season under Egyptian conditions. Furthermore, Dozier *et al.* (1998) found that the first harvest date was from April 4th to May 4th for Early Grand peach cultivar.

Generally, "Florida Prince" considered the suitable cultivar under the conditions of North Delta due to its low chilling requirements which in turn reached full bloom stage early on January 27th and January 25th, its fruit maturity occurred by early April after (69-72 day) from full bloom and harvested from April 4th to April 20th and from April 6th to April 21st) in the first and second seasons, respectively (Table 10).

TABLE 10. Harvest dates, period and yield of the three peach cultivars in 2007 and 2008.

Cultivars	Harvest dates	Harvest period (days)	No. of fruits/tree	Yield (kg/tree)						
	2007 season									
Florida prince	Apr. 4-Apr.20	16	482	38.15						
Early Grand	May 3-May 20	17	426	40.61						
Desert Red	May 19-June 7	19	461	42.14						
LSD 0.05	-	0.97	4.01	1.12						
LSD 0.01	-	1.41	5.83	1.62						
	200	8 season								
Florida prince	Apr. 6-Apr.21	15	412	34.90						
Early Grand	May 3-May 21	18	357	36.38						
Desert Red	May 18-June 7	20	405	38.82						
LSD 0.05		0.87	5.12	1.09						
LSD 0.01		1.27	7.44	1.59						

Yield

Number of fruits/tree

According to data presented in Table 10, it is clear that, "Florida Prince" cultivar produced significantly the highest number of fruits per tree followed by "Desert Red" (461adn 405) while, "Early Grand" gave the least number in both season. The highest number of fruits recorded for "Florida Prince" in comparison with other cultivars could be attributed to the highest fertility index of this cultivar. These results are in harmony with those obtained by Ahmed *et al.* (2002) who indicated that, maximum number of fruits 945/tree was were recorded for "Early Grand" which was significantly higher than Florida Sun 746/tree.

Yield (kg/tree)

Concerning the yield as (kg/tree) of the three peach cultivars, the present data in Table (10) exhibited that, "Desert Red" cultivars produced maximum yield per tree (42.14 and 38.82 kg). Meanwhile, "Florida Prince" gave minimum yield (38.15 and 34.90 kg). However, "Early Grand" gave the intermediate yield (40.61 and 36.38 kg) in 2007 and 2008 seasons, respectively. The reduction in "Florida Prince" yield as kg/tree may be due to higher number of small fruits, since it recorded the highest number of fruits/tree in both seasons. These findings are in complete agreement with those obtained by El-Baz *et al.* (2007) who mentioned that, "Florida Prince" produced the lowest average yield (42.9 and 33.70 kg/tree) in El-Wahat El-Baharia and El-Badrashin regions, respectively. While, El-Etraby (1996) indicated that "Desert Gold" cultivar gave the highest yield 80.75 kg/tree followed by "Early Grand" cultivar 78.50 kg/tree and "Florida Sun" cultivar was the lowest one 62.73 kg/tree.

Fruit quality:

Physical fruit properties:

Fruit weight (g):

Data of Table 11 disclosed that, "Early Grand" cultivar gave the highest significant values (95.32 and 101.91 g) as well as "Desert Red" (91.41 and 95.86), while, "Florida Prince" showed the least significant average of fruit weight (79.15 and 84.27) during the first and second seasons, respectively. These variation in fruit weight of among peach cultivars could be mainly attributed to genetic background. These findings herein are in line with the previous studies of El-Baz et al. (2007) who found that the highest fruit weight was obtained from "Early Grand" (98.0-102.3 g). While "Florida Prince" cultivar gave the lowest one (90.4 – 93.9 g). However, El-Khoreiby et al. (2011) mentioned that "Desert Red" showed an intermediate fruit weight. Also, Shaltout (1987) found that "Florida Prince" weighed about (80.5 and 99.5 g) in the two successive seasons of 1986 and 1987 in El-Nobaria region.

Fruit size and dimensions

In the two studied seasons, the effect of cultivars on fruit size (cm³) showed that, the largest fruits and highest significant values in fruit length observed in "Early Grand followed by "Desert Red" while the smallest was "Florida

Princein both seasons. Such results are in harmony with the findings of Aly (1988) and Hussien (2009). reported that "Florida Prince" showed the least significant size.

TABLE 11. Physical fruit properties of some peach cultivars in 2007 and 2008 seasons.

Cultivar	Fruit weight (g)	Fruit size (cm ³)	Fruit length (cm)	Fruit diameter (cm ²)	Fruit shape (L/D ratio)	Fruit firmness (L/in²)
		2	007 season			
Florida prince	79.15	77.57	5.27	5.56	0.95	12.79
Early Grand	95.32	93.09	5.56	6.01	0.93	14.86
Desert Red	91.41	89.94	5.47	5.89	0.93	12.96
LSD 0.05 LSD 0.01	2.02 2.94	1.96 2.85	0.019 0.027	0.022 0.032	NS	0.78 1.13
		2	008 season			
Florida prince	84.27	82.68	5.37	5.74	0.94	12.85
Early Grand	101.91	99.59	5.68	6.15	0.92	15.98
Desert Red	95.86	93.75	5.58	6.00	0.93	13.06
LSD 0.05 LSD 0.01	2.18 3.17	2.10 3.05	0.021 0.031	0.024 0.036	NS	0.76 1.11

Fruit shape index

Shape is a function of length and diameter of the fruit, Table (12) show that there were no significant differences among the tested cultivars in fruit shape index in both seasons. Fruit shape of all cultivars nearly ranged between (0.92 – 0.95) and seemed to be round. However, it was reported that "Florida Prince" under Egypt conditions is described as nearly round (Mansour and Stino, 1987). Similar results were also reported by Shaltout (1987) and Aly (1988).

Fruit firmness

The obtained results show that fruit firmness (Lb/in²) was varied among the three cultivars and the highest significant fruit firmness resulted from "Early Grand" cultivar with (14.86 & 15.98 Lb/in²) in 2007 and 2008 seasons, respectively while, the least values belonged to "Desert Red" and "Florida Prince" without significant difference between them in both seasons. Such results are in harmony with the findings obtained by El-Baz *et al.* (2007) who mentioned that "Early Grand" gave the highest values of fruit firmness (14.4 & 16.6) but the least values belonged to "Florida Gold" in both seasons under El-Wahat El-Baharia conditions.

Generally, under the conditions of North Delta, "Early Grand" peach cultivar produced heaviest, largest, widest, longest and hardest fruits followed by "Desert Red" while, "Florida Prince" obtained lightest, smallest, narrowest, shortest and softest ones. On the other hand, there were no significant differences among cultivars in fruit shape in both seasons.

Chemical fruit properties

Total soluble solids (TSS)

Data presented in Table 12 revealed that, in both seasons total soluble solids percentage (TSS) was significantly the highest in fruits of "Early Grand" (11.54 & 11.56) followed by "Florida Prince" (10.82 & 10.61) and "Desert Red" (10.56 & 10.47) which gave the lowest values without significant difference between them in both seasons. These findings are in harmony with those reported by El-Khoreiby *et al.* (2011). They found that the highest SSC percentage was given by Mit Ghamr (12.2 & 12.0) followed by "Florida Prince" (10.4 & 10.8) and "Desert Red" (10.8 & 10.5) in descending order in the two seasons, respectively. Also, El-Baz *et al.* (2007) concluded that "Early Grand" had highest TSS content (10.87 & 10.91%), while, "Florida Prince" recorded least values in this respect.

Total acidity

The obtained data in Table 12 disclosed that "Early Grand" gave the lowest significant percentage of total acidity (0.87 & 0.85) but "Desert Red" (1.10 & 1.04) and "Florida Prince" (1.07 & 1.00) showed higher values. The difference between them was not significant in both seasons. Similarly, El-Khoreiby *et al.* (2011) concluded that, Mit Ghamr had the lowest acidity (0.6 & 0.5%) followed by "Desert Red" (0.90 & 0.95) and "Florida Prince" (1.04 & 1.1%) in the two seasons, respectively.

TSS/acidity ratio

Table 12 indicated that, TSS/acidity ratio take the same trend as influenced by cultivar and the highest significant values belonged to "Early Grand" (13.26 & 13.60) compared to "Florida Prince" and "Desert Red" which recorded the least values without significant differences between them in both seasons. The variation in TSS/acidity ratio in peach cultivars was also noticed by Hussien (2009) who indicated that fruits of "Bokkeveld" had significantly higher values in (TSS/acidity ratio) compared to other cultivars.

Vitamin "C" content (mg/100g)

From the data of Table 12, it is clear that no significant differences were noticed in vitamin "C" content (mg/100 g) between the three studied peach cultivars in 2007 and 2008 seasons.

Anthocyanin pigment content (mg/cm²)

As shown in Table 12, it is clear that the "Early Grand" recorded the highest significant values of anthocyanin content in fruit skin (16.42 & 16.51 ng/cm²) *Egypt. J. Hort.* Vol. 42, No.1 (2015)

compared to "Florida Prince" (15.81 & 15.72) and "Desert Red" (15.623 & 15.69) which obtained the least values and the difference among them was not significant in 2007 and 2008 seasons. These finding are in agreement with those of Aly (1988) who reported that "Florida Gold" and "Florida Prince" produced the highest significant values of anthocyanin pigments in fruit flesh than "Florida Bell" and "Florida Beauty" came next in this respect.

Generally, fruits of "Early Grand" had highest significant values of TSS, TSS/acidity and anthocyanin content and lowest significant values, total acidity as compared to "Florida Prince" and "Desert Red". The differences between "Florida Prince" and "Desert Red" were not significant in the first and second seasons. However, vitamin C content showed no significant difference among the three studied peach cultivars in both seasons.

TABLE 12. Chemical fruit properties of some peach cultivars in 2007 and 2008 seasons .

Cultivar	TSS%	Acidity %	TSS/acidity ratio	VC mg/100 g	Anthocyanic (µg/cm ³)
	•	200	7 season		
Florida prince	10.82	1.07	10.11	9.63	15.81
Early Grand	11.54	0.87	13.26	9.36	16.42
Desert Red	10.56	1.10	9.60	9.46	15.62
LSD 0.05	0.67	0.48	1.11	NS	0.81
LSD 0.01	0.97	0.70	1.61		1.18
		200	8 season		
Florida prince	10.61	1.00	10.61	9.60	15.72
Early Grand	11.56	0.85	13.60	9.51	16.51
Desert Red	10.47	1.04	10.07	9.44	15.69
LSD 0.05	0.75	0.46	1.05	NS	0.86
LSD 0.01	0.92	0.74	2.09		1.25

References

Ahmed, M., Rhuman, H.U. Ahmed, I. Khokuhar, K.M. and Qurashi, (2002) Adaptability of peaches under sub-tropical region of Islamabad. *Pakistan J. Agric. Res.* 17(1), 42-45.

Aly, M.M. (1988) Evaluation of some new peach cultivars under Egyptian conditions. *M.Sc. Thesis*, Fac. of Agric., Caikro Univ., Egypt.

Dozier, W.A., Ebel, R.C. Powell, A.A. Caylor, A.W. Nesbitt, M.L. McDaniel, N.R. and W.R. Okie (1998) Performance of peach and nectarine cultivars on gulf cost area of Alabama. Fruit Printing 3M August, pp. 1-23.

El-Baz, E.T., Arafa, A.A. and Awad, W.M. (2007) Comparative study on growth and fruiting of some peach cultivars growing in two different locations. *J. Agric. Sci. Mansura Univ.*, 52(8), 5863-5873.

- **El-Etreby, S.M.A.** (1996) Physiological studies on fruits of some old and new peach varieties. *M.Sc. Thesis*, Fac. of Agric. Cairo Univ., Egypt.
- El-Khoreiby, A.M.K., Meloukl, A.M. Naglaa K.H. Serry and Abd El-Salam, N.A. (2011) Determination of maturity stage for some peach cultivars under Ismailia conditions. *J. Plant Production. Mansour Univ.*, 2(1), 139-150.
- Eliwa, G.I. (2005) Approach to new peach cultivars by the aid of Horticultural studies on Mit Ghamr peach chosen strains. *J. Agric. Sci.* Mansoura Univ., 30(8), 4649-4663.
- **Hussien, H.H.K.** (2009) Evaluation of some peach cultivars grown in Egypt under desert conditions. M.Sc. Thesis, Fac. Agric., Cairo Univ., Egypt.
- Mansour, N.M. and Stino, G.R. (1986a) Growth and flowering behaviour of some American peach cultivars under Egyptian climate. *Agric. Res. Rev.*, 64(3), 397-411.
- Mansour, N.M. and Stino, G.R. (1986b) "Early Grand" and "Desert Gold", two promising peach cultivars adapted to Egypt. *Agric. Res. Rev.*, 64(3), 413-424.
- Mansour, N.M. and Stino, G.R. (1987) Physiological behaviour of a medium chelling requirement peach cultivar "Meadowlark". *Agric. Res. Revi.*, **65**(3), 333-340.
- **Ministry, of Agriculture and Land Reclamation (2010)** Agricultural Economics. Annual Report, Cairo, Egypt.
- **Mohamed, A.I.** (1995) Evaluation of some new introduced peach cultivars. *M.Sc. Thesis*, Fac. Agric., Ain Shams Univ., Egypt.
- **Shaltout, A.D.** (1987) Florida Prince, a promising peach cultivar recently introduced to Egypt. Fac. Agric., Cairo Univ., *Bull.*, 38, (2).
- **Shaltout, A.D.** (1995) Introduction and production of some low-medium chill peach cultivars in the sub-tropical climate of Egypt. *Assiut. J. Agric. Sci.*, **26**(1), 195-206.
- **Sherman, W.B. and Lyrene, P.M. (1989)** "Florida Star" peach. Fruit Crops Department, University of Florida, Gainesville, FL32611, *HortScience*, **24**(2), 395-396.
- **Snedecor, G.W. and W.G. Cochran (1990)** "*Statistical Methods*", 7th ed. The Iowa State Univ. Press, Ames. Iowa, USA, p. 593.
- **Sottile, F.M. Monte, Omodei, F. and Barbera, G. (2003)** Fertility index, flowering aspects and pomological traits on almond getotypes from different areas. Options Mediterranée, Série A, Numéro **63**, 167-170.
- Stino, G.R., Mansour, N.M. and Hamouda, A. (1982) Characters of four American peach cultivars grown in Egypt. Fac. Agric., Ain Shams Univ., *Res. Bull.*, 2082.

(Received 21/8/2014; accepted 25/9/2014)

تقييم ثلاث أصناف من أشجار الخوخ المنزرعة تحت ظروف شمال الدلتا

محمد عبده زیان ، سمیر محمد زعربان ، جهاد بشری یوسف میخائیل وهشام محمد عبد الحمید أبو عجیلة *

قسم البساتين – كلية الزراعة - جامعة كفرالشيخ – كفر الشيخ و قسم الفاكهة متساقطة الأوراق – معهد بحوث البساتين – مركز البحوث الزراعية – القاهرة – مصر.

أجرى هذا البحث خلال موسمى Λ ، Λ ، Λ على أشجار خوخ عمر Λ سنوات المنزرعة فى مزرعة خاصة بمنطقة سيدى سالم والهدف من هذا البحث هو تقييم ومقارنة ثلاثة أصناف من الخوخ هى: فلوريدابرنس ، دزرت رد ، ايرلى جراند تحت ظروف شمال الدلتا لدراسة سلوكها والمقارنة بينها فى النمو الخضرى والتزهير وكثافة البراعم والنضج والمحصول وجودة الثمار.

وأمكن تلخيص النتائج المتحصل عليها في النقاط التالية:

- أظهرت النتائج أن البراعم الخضرية للصنف فلوريدا برنس تقتحت مبكرا جدا في ۸ ، ۱۰ يناير والأيرى جراند كان متوسط النقتح في ۱۱ ، ۱۶ يناير بينما تأخر الدزرت رد إلى ۱۳ ، ۱۰ يناير ومن جهة أخرى فإن تساقط الأوراق حدث مبكرا في صنف الفلوريدا برنس في ۲۰ ، ۱۱ أكتوبر كما حدث متوسطا في صنف الايرلي جراند في ۲۰ ، ۲۱ أكتوبر بينما حدث متأخر في صنف الدزرت رد في ٥ ، ٤ نوفمبر. بالإضافة إلى ذلك فإن صنفي الفلوريدا برنس والإيرلي جراند قد سجلا أقصر فترة للنمو الخضري (۲۸۰ ، ۲۸۰ يوم) والإيرلي جراند قد سجلا أقصر فترة للنمو الخضري (۲۸۰ ، ۲۸۰ يوم) بينما صنف الدزرت رد أعطى أطول فترة (۲۹۲ ، ۲۹۳ يوم) يوم) خلال موسمي ۴۰۰۹م ، ۲۰۰۰م على التوالي تحت ظروف شمال الدلتا.
- بینت النتائج أن صنف فلوریدا برنس قد أعطی أكبر عدد ونسبة مئویة من البراعم الزهریة وأقل عدد ونسبة من البراعم الخضریة والساكنة مقارنة بصنفی الأیرلی جراند والدزرت رد فی موسمی ۲۰۱۹م، ۲۰۱۰م.
- أوضحت النتائج أن صنف فلوريدا برنس أعطى أطول نموات وسلاميات وأكبر عدد من السلاميات/نمو يليه صنف الازرت رد بينما أعطى صنف الأيرلى جراند أقل القيم في كلا الموسمين.
- أظهرت النتائج أن ميعاد تقتح البراعم الزهرية لكل أصناف الخوخ المختبرة حدث في أخر ديسمبر وأول يناير تحت ظروف منطقة شمال الدلتا وأن البراعم الزهرية للصنف الفلوريدا برانس قد ظهرت مبكرا في ٢٨ ، ٣١ ديسمبر يليه الأيرلي جراند في ١ ، ٣ يناير بينما يتأخر في الدزرت رد إلى ٤ ، ٥ يناير خلال موسمي ٢٠٠٧ ، ٢٠٠٨ م.
- بینت النتائج اختلاف مکان البراعم الزهریة علی النمو من صنف إلی أخر.
 حیث یحمل الصنف إیرلی جراند کل براعمه الزهریة علی امتداد الفرع عمر سنة بدون أی تأثیر للمکان علی النمو. مع ذلك یحمل الصنف فلوریدا برنس معظم براعمه الزهریة (٥٧,٢٠٪) علی الجزء اقاعدی من النمو بینما یحمل الصنف دزرت رد معظم براعمه الزهریة (٤٣,٥٥٪) ، ٤٤٠٨٥
 علی الجزء الوسطی من النمو خلال موسمی الدراسة.

- أوضحت النتائج أن صنف الفلوريدا برنس أعطى أعلى قيمة معنوية لدليل الخصووبة وأعلى عدد للأزهار/عقدة (٠,٢١، ٠,٢٥)، (٠,٢٠، ٥,٢٠) بينما سجل الإيرلى يليه الدزرت رد (٣,٣٠، ٥,٣٠)، (٥,٠٠، ٣,٠٠) في كلا الموسمين.
- أظهرت النتائج أن مرحلة التزهير الكامل قد حدثت مبكرا في صنف الفلوريدا برنس في ۲۷، ۲۰ يناير يليه الأيري جراند في ۱ فيراير ، ۳۰ يناير بينما حدث التزهير الكامل لـ الدزرت رد في ۳ فبراير ، ۳۱ يناير في الموسمين الأول والثاني على التوالي.
- أظهرت النتائج أن عدد الأيام من التزهير الكامل اللازمة للنضج تختلف تبعا للصنف حيث نضجت ثمار صنف الفلوريدا برنس مبكرا في ٤، ٦ أبريل بعد ٦٠، ٢٠ يوم من التزهي الكامل في موسمي ٢٠٠٧م، ٢٠٠٨م بينما ثمار الأيرلي جراند نضجت في ٣ مايو بعد ٩١، ٩٤ يوم ومن جهة أخرى فإن ثمار الدزرت رد احتاجت فترة أطول للنضج (١١١، ١١١ يوم) حيث تأخر نضجها إلى ١١، ٢٥ مايو في الموسم الأول والثاني على التوالى.
- بینت النتائج أن صنف الفلوریدا برنس أعطی أعلی عدد ثمار/شجرة (۲۸۲ ، ۲۵۰) یلیه الدزرت رد (۲۱۱ ، ۲۰۰) بینما الأیرلی جراند أعطی أقل عد (۲۲۱ ، ۳۰۷) فی الموسم الأول والثانی علی التوالی. علاوة علی ذلك فإن الصنف الدزرت رد أنتج أكبر محصول ب كجم/شجرة (۲۲٫۱۶ ، ۳۸٬۸۳کجم) یلیه الأیرلی جراند (۲۰٫۱۱ ، ۲۰٫۳۸کجم) والفلوریدا برنس (۳۸٬۸۳کجم) فی كلا الموسمین.
- أوضحت النتائج أنه تحت ظروف شمال الدلتا ينتج الصنف أيرلى جرائد أثقل وأكبر وأعرض وأطول وأصلب ثمار يليه الصنف الدزرت رد بينما الفلوريدا برنس يعطى أخف وأصغر وأضيق وأقصر وأطرى ثمار.
- ثمار الأيرلى جراند أعطت أعلى قيم معنوية للمواد الصلبة الذائبة الكلية ونسبة المواد الصلبة الذائبة الكلية/الحموضة ومحتوى الأنثوسيانين فى جلد الثمار وأقل قيم معنوية للحموضة الكلية مقارنة بالفلوريدا برانس والدزرت رد.